

An emerging critical minerals province in Western Australia

Future Facing Commodities 2024

26 MARCH 2024

ASX:CHN















Cautionary statements and competent person(s) disclosure



Authorisation

This Presentation has been authorised for release by the Disclosure Committee.

Disclaimer

This Presentation does not provide investment or financial product advice and does not include all available Information on Chalice Mining Limited ("Chalice" or "the Company") and should not be used in isolation as a guide to investing in the Company. This Presentation is not a prospectus, disclosure document or other offering document under Australian law or under any other law. It is provided for information purposes and is not an invitation nor offer of shares or recommendation for subscription, purchase or sale in any jurisdiction. This Presentation does not purport to contain all the information that a prospective investor may require in connection with any potential investment in the Company, Any potential investor should also refer to Chalice Mining Limited's Annual Reports, ASX releases, and take independent professional advice before considering investing in the Company. For further information about Chalice Mining Limited, visit our website at chalicemining.com

Whilst care has been exercised in preparing and presenting this Presentation, to the maximum extent permitted by law, the Company and its representatives:

- Make no representation, warranty or undertakina, express or implied, as to the adequacy, accuracy, completeness or reasonableness of this Presentation:
- Accept no responsibility or liability as to the adequacy, accuracy, completeness or reasonableness of this Presentation or obligation to update the information in this Presentation: and
- Accept no responsibility for any errors or omissions from this Presentation.

Cautionary statement

This Presentation includes information extracted from the Company's ASX announcement dated 29 August 2023, titled "Gonneville Nickel-Copper-PGE Project Scoping Study".

For the production targets and forecast financial information for the 15Mtpa Case scenario (modelled LOM - 19 years), Inferred Resources comprise 14% of the production schedule over the modelled Life of Mine (LOM). For the 30Mtpa Case scenario (modelled LOM - 18 years), Inferred Resources comprise 37% of the production schedule over the modelled Life of Mine (LOM), Significantly, in both the 15Mtpg Case and 30Mtpg Case scenarios, the Inferred Mineral Resources do not play a prominent role in the initial mine plan. Throughout the first 15 years of production, the Inferred Mineral Resources constitute less than ~20% in both production schedules. Accordingly, Chalice has concluded that it is satisfied that the financial viability of both development cases modelled in the Scopina Study is not dependent on the inclusion of Inferred Resources early in the production schedule given an estimated payback period (from commencement of production) of ~2 years for the 15Mtpa Case and the 30Mtpa Case.

There is a low level of geological confidence associated with Inferred Mineral Resources and there is no certainty that further exploration work will result in the determination of Indicated Mineral Resources or that the production taraets themselves will be realised

Forward-Looking Statement

This Presentation may contain forward-looking statements and forward information, (collectively, forward-looking statements). These forward-looking statements are made as of the date of this Annual Report and Chalice Mining Limited (the Company) does not intend, and does not assume any obligation, to update these forward-looking statements

Forward-looking statements relate to future events or future performance and reflect Company management's expectations or beliefs regarding future events and include, but are not limited to: the impact of the discovery on the Gonneville Project's capital payback; the Company's planned strategy and corporate objectives; estimated timing of the Gonneville Project schedule: objectives of the strategic partnering process, the realisation of Mineral Resource Estimates: anticipated production: sustainability initiatives: climate change scenarios: the likelihood of further exploration success: the timing of planned exploration and study activities on the Company's projects: mineral processing strategy; access to sites for planned drilling activities; planned production and operating costs profiles; planned capital requirements: the success of future potential mining operations and the timing of the receipt of exploration results

In certain cases, forward-looking statements can be identified by the use of words such as, "aim", "anticipate", "commence", "considered", "continue", "could", "estimate", "expected", "for", "forecast", "future", "intend", "indicates", "is", "likely", "may", "objectives", "optionality", "outlook", "open", "plan" or "planned", "potential", "strategy", "target", "will" or variations of such words and phrases or statements that certain actions, events or results may, could, would, might or will be taken, occur or be achieved or the negative of these terms or comparable terminology. By their very nature forward-looking statements involve known and unknown risks, uncertainties and other factors which may cause the actual results, performance or achievements of the Company to be materially different from any future results, performance or achievements expressed or implied by the forward-looking statements.

Such factors may include, among others, risks related to actual results of current or planned exploration and development activities; whether geophysical and geochemical anomalies are related to economic mineralisation or some other feature; whether visually identified mineralisation is confirmed by laboratory assays; obtaining appropriate approvals to undertake exploration activities; metal grades being realised; metallurgical recovery rates being realised; results of planned metallurgical test work including results from other zones not tested vet: the outcomes of feasibility studies, scaling up to commercial operations; the speculative nature of mineral exploration and development; changes in project parameters as plans continue to be refined and feasibility studies are undertaken; changes in exploration programs and budgets based upon the results of exploration; successful completion of the strategic partnering process; changes in commodity prices and economic conditions; political and social risks, accidents, labour disputes and other risks of the mining industry; delays or difficulty in obtaining governmental approvals, necessary licences, permits or financina to undertake future mining development activities; changes to the regulatory framework within which Chalice operates or may in the future; movements in the share price of investments and the timing and proceeds realised on future disposals of investments as well as those factors detailed from time to time in the Company's interim and annual financial statements, all of which are filed and available for review on the ASX at asx.com.au.

Although the Company has attempted to identify important factors that could cause actual actions, events or results to differ materially from those described in forward-looking statements, there may be other factors that cause actions, events or results not to be as anticipated, estimated or intended. There can be no assurance that forward-looking. statements will prove to be accurate, as actual results and future events could differ materially from those anticipated in such statements. Accordingly, readers should not place undue relignce on forward-looking statements.

Cautionary statements and competent person(s) disclosure (cont'd.)



Reliance on Third Party Information

The views expressed in this Presentation contain information that has been derived from third party sources that have not been independently verified. No representation or warranty is made as to the accuracy, completeness or reliability of the information.

Mineral Resources Reporting Requirements

As an Australian Company with securities quoted on the Australian Securities Exchange (ASX), Chalice is subject to Australian disclosure requirements and standards, including the requirements of the Corporations Act 2001 and the ASX. Investors should note that it is a requirement of the ASX listing rules that the reporting of mineral resources in Australia is in accordance with the JORC Code and that Chalice's mineral resource estimates comply with the JORC Code. The requirements of JORC Code differ in certain material respects from the disclosure requirements of other countries. The terms used in this announcement are as defined in the JORC Code. The definitions of these terms may differ from the definitions of such terms for purposes of the disclosure requirements in other countries.

Competent Person(s) Statement

The information in this Presentation that relates to previously reported exploration results is extracted from the following ASX announcements:

- "High-grade nickel-copper-palladium sulphide intersected at Julimar Project in WA", 23 March 2020.
- "Extensive Ni-Cu Soil Anonalism at Julimar". 9 June 2021.
- "Gonneville Resource increases by approx. 50% to 3Mt NiEq", 28 March 2023.
- "Further early-stage exploration success north of Gonneville", 3 May 2023.
- "New wide high-grade zones in ~900m step-out drill hole", 31 July 2023.
- "Gonneville Nickel-Copper-PGE Project Scoping Study", 29 August 2023.
- "High-grade copper-PGE zones extended at Gonneville", 30 November 2023.

The information in this Presentation that relates to Mineral Resources has been extracted from the ASX announcement titled:

"Gonneville Resource increases by approx. 50% to 3Mt NiEa", 28 March 2023.

The above announcements are available to view on the Company's website at chalicemining.com

The Company confirms that it is not aware of any new information or data that materially affects the information included in the original market announcements and, in the case of Mineral Resources, that all material assumptions and technical parameters underpinning the estimates in the original release continue to apply and have not materially changed. The Company confirms that the form and context in which the Competent Person's findings are presented have not been materially modified from the relevant original market announcements. Refer to the attached Appendix for further information on the Mineral Resource Estimate and metal equivalents.

Production Targets and Forecast Financial Information

The production targets and forecast financial information disclosed in this Presentation is extracted from the Company's ASX announcement "Gonneville Nickel-Copper-PGE Project Scoping Study", dated 29 August 2023.

All material assumptions underpinning the production targets and forecast financial information derived from the production targets in the previous announcement continue to apply and have not materially changed.

Why Chalice? We own one of the largest critical minerals deposits in the western world and are unlocking a new mineral province



Strong financial position

~A\$112M in cash and no debt¹

No need to raise capital in the foreseeable future

Unique tier-1 Gonneville Resource 100% ownership of the largest undeveloped palladium resource and one of the largest critical minerals discoveries in the western world

16Moz of Pd-Pt-Au (3E), 860kt Ni, 520kt Cu, 83kt Co contained²

Compelling value and leverage

Trading at extremely low EV/resource metrics – A\$12/oz PdEq³

~A\$180M spent to date on Gonneville drilling, testwork, studies and acquiring ~24km² of surrounding farmland – current EV ~A\$330M4

Commodity prices at cyclical lows – high leverage to price recovery

Highly competitive cost profile

Predicted to become **lowest cost PGE mine** in the western world and 2nd quartile globally (after by-product credits)

• Shallow, simple open-pit mining and sulphide mineralogy

Low risk project

Location ~70km from Perth, WA – excellent infrastructure and jurisdiction

IRA⁵ compliant metals

 Pre-Feasibility Study underway (targeting mid 2025 completion) – highgrade starter case, capital phasing and optimisations underway

Exceptional exploration upside

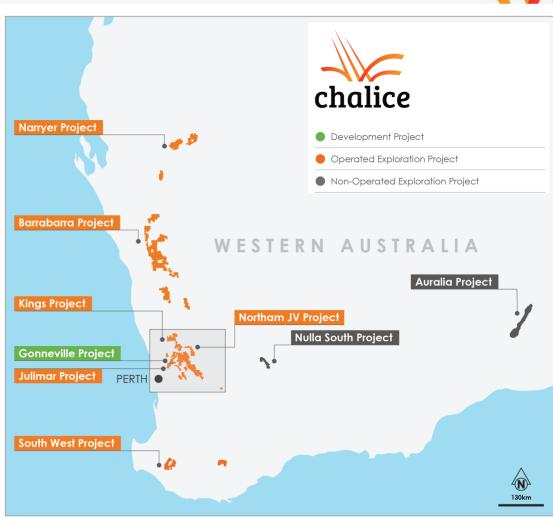
>9,600km² surrounding licence area being explored for first time

 Province hosts >40Moz Boddington gold mine, >2.5Mt Greenbushes lithium mine as well as >30Moz PdEq Gonneville deposit

Team

 Board and management team with track record of discovery and large-scale project development

Significant insider ownership and stable share register



Gonneville is positioned to become a **strategic asset** for Australia and the western world, given its rare palladium-nickel-cobalt content



Gonneville is the **first major PGE discovery in Australia** and one of the few recent large-scale magmatic Ni-Cu-PGE discoveries in the western world

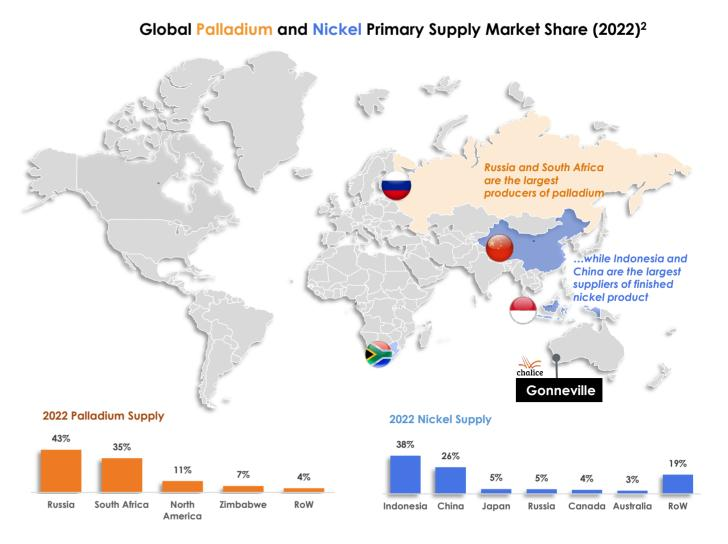
Pd, Pt, Ni and Co are classified as 'critical minerals' by most western governments; case is also growing for Cu

The western world is **extremely reliant** on **Russian Palladium supply** (~43% of global supply)

Gonneville is located in one of the **world's most stable and friendly mining jurisdictions** with a commitment to sustainable development

The Australian Government has committed A\$6 billion¹ to accelerate strategically significant projects and strengthen internal critical mineral security and supply chains

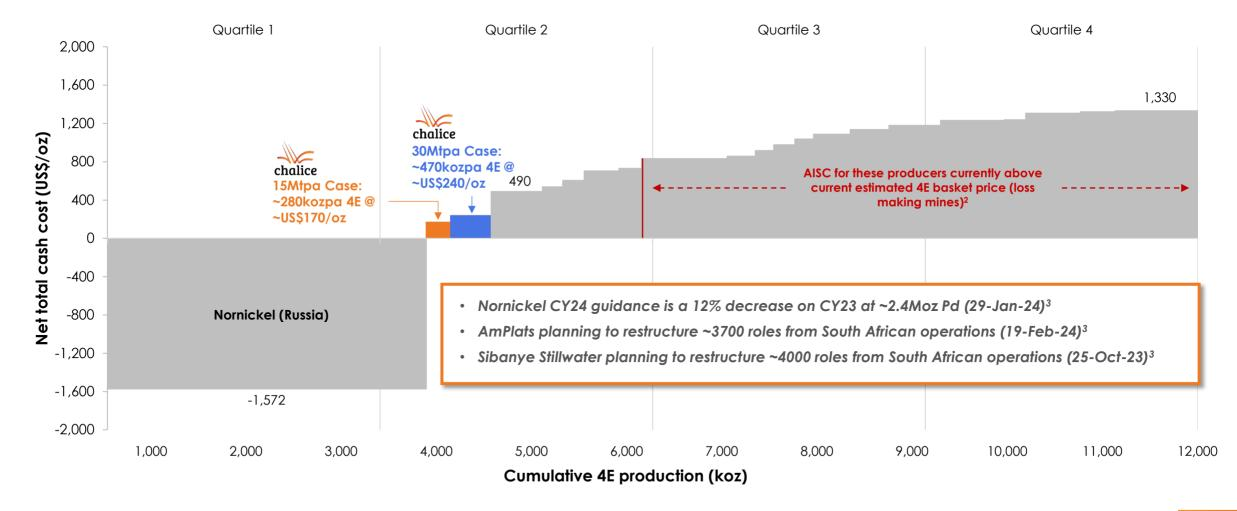
The **US Inflation Reduction Act (IRA)** includes **a US\$370 billion stimulus package** to accelerate critical minerals production in western countries



Palladium spot price is at the ~50th percentile of the cost curve – **Supply is decreasing whilst demand remains robust**



PGE Industry Cost Curve – Net total cash costs per 4E oz (after by-product credits), CY2022, US\$/oz1



Why palladium? Hybrid electric vehicles – the 'best of both worlds' solution will drive strong demand for palladium and battery metals



- Key driver of Pd demand is sales of plug-in hybrid electric (PHEV) and ICE vehicles
- Consumers are favouring PHEVs over BEVs due to their lower cost, longer range and the lack of charging infrastructure
- Major car manufacturers, such as Toyota, Ford and Hyundai, are scaling up PHEV production to meet growing demand







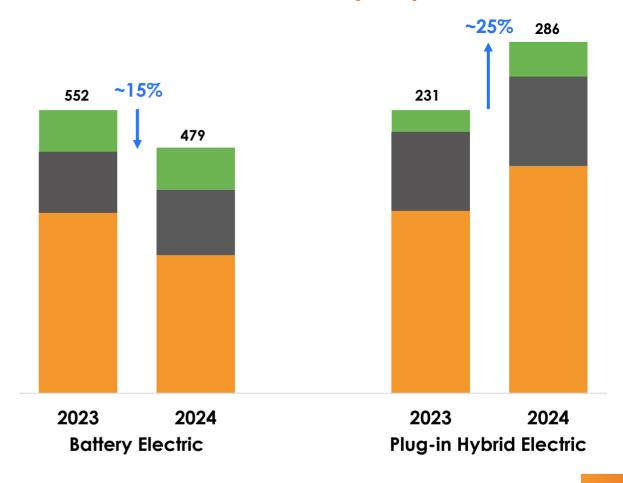
 PHEVs typically have a palladium based catalytic converter and a nickel-cobalt chemistry battery (NCA or NCM)







Electric vehicle sales year-on-year Feb 2023 - Feb 2024 ('000s)



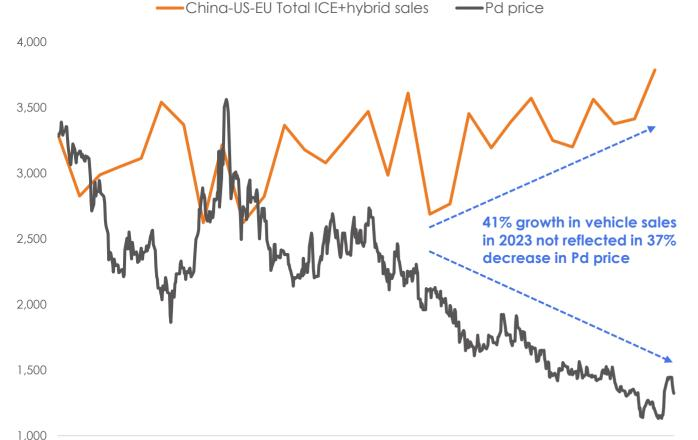
Why now? Palladium prices are at cyclical lows, vehicle sales are strong and Chalice has a high degree of leverage to price recovery





Jul-21

Jan-22



Jul-22

Jan-23

Drivers for PGE price recovery

- Slowing electric vehicle uptake
- 2. Growing ICE and hybrid electric vehicle sales
- 3. Spot price at 50th percentile of the cost curve

Upcoming project catalysts

- 1. Gonneville high-grade sulphide Resource update
- Updated scoping study with higher-grade, staged open-pit / underground starter cases
- 3. Strategic partnering process for Gonneville³

Jul-23



Gonneville Ni-Cu-PGE Project Overview

A new long-life, low-cost, low-carbon critical minerals project in Western Australia



A globally significant magmatic sulphide Resource ~70km from Perth:

- 560Mt @ ~0.54% NiEq or 1.7g/t PdEq for ~16Moz of Pd-Pt-Au (3E), 860kt Ni, 520kt Cu, 83kt Co¹ contained – deposit remains open at depth
- Strategic and rare, large-scale critical minerals project in a western jurisdiction strong potential for a western and green premium (IRA-compliant products)

Scoping Study (Aug 2023) completed on bulk open-pit development options:

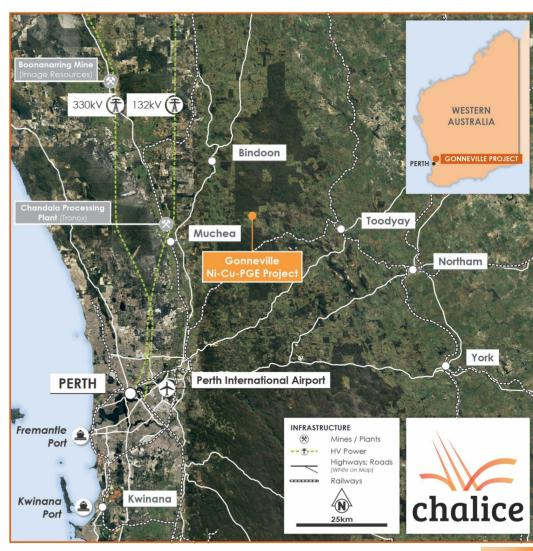
- Predicted to be lowest cost PGE producer in the western world ~US\$160-230/oz 3E cash costs (after Ni-Cu-Co by-product credits) 2nd quartile on the PGE industry cost curve
- Investigating **high-grade**, **staged open-pit / underground starter cases** in the initial phase of the Pre-Feasibility Study (in progress)
- World class sustainability metrics low carbon intensity products, an ~A\$18 billion contribution to WA economy and substantial regional benefits
- Regulatory approvals process to commence in Q1 2024 FID targeted for late 2026

Strong upside potential on study metrics currently being investigated:

- **No underground mining options modelled as yet** high-grade sulphide mineralisation extends well beyond the limit of Scoping Study pit designs
- Resource, optimal flowsheet and pathways to market continuing to be defined

Strategic partnering process ongoing:

Positive progress made and active discussions ongoing²



- 1. For tonnes and grades by confidence category and metal equivalent assumptions, refer to the Mineral Resources Statement in Appendix.
- 2. Discussions with potential partners are preliminary in nature, there is no assurance that the strategic partnering process will result in a transaction.

Gonneville high-grade starter cases, regional exploration drilling and the ongoing strategic partnering process represent potential catalysts





Chalice is fully funded to progress key development and exploration activities that will ultimately drive long-term value for shareholders, despite current market volatility

The rare, tier-1 scale Gonneville Resource has high-grade optionality and compelling growth potential

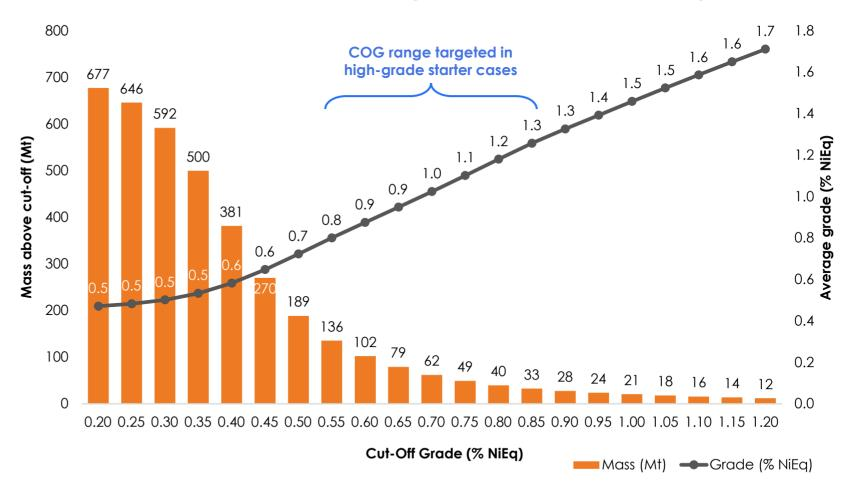


Mineral Resource Estimate¹:

- 560Mt @ 0.88g/t 3E (Pd+Pt+Au),
 0.16% Ni, 0.09% Cu, 0.015% Co
 (~0.54% NiEq or ~1.7g/t PdEq)
- 16Moz 3E, 860kt Ni, 520kt Cu and 83kt Co (~3.0Mt NiEq or ~30Moz PdEq) contained
- Resource located on Chaliceowned farmland
- Resource is defined to depth of ~800m, remains open at depth
- Resource modelled assuming a bulk open-pit mining approach

 remodelling now underway to refine selective approaches at higher cut-off grades

Gonneville Nickel Equivalent Grade-Tonnage Curve in-pit (on NiEq cut-off grade basis)

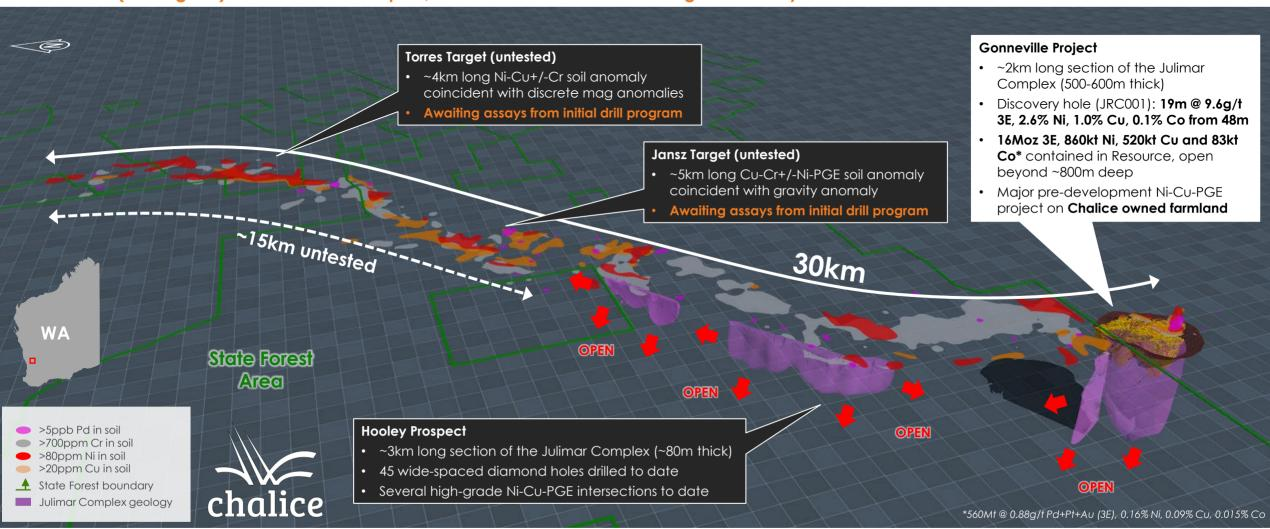




Gonneville Resource occupies just ~2km of the >30km long intrusive belt – regional drilling continuing



3D view (looking ESE) of the Julimar Complex, Gonneville Resource and soil geochemistry



Chalice has defined 40+ Ni-Cu-PGE and Cu-Au-Ag targets in the West Yilgarn Province – near-term focus on copper and precious metal targets

Gonneville Project

South West Project

PERTH



Barrabarra Project

Barrabarra Nickel-Copper-PGE Exploration Project, WA (100% owned + Koojan earn-in to 80%)

- 69,000 line-km high resolution airborne magnetic survey complete
- 6,900 line-km airborne gravity gradiometry survey complete
- RC drilling 8 priority greenfield targets completed (all assays pending)

Kings Project

Kings Nickel-Copper-PGE Exploration Project, WA (100% owned + Bolgart earn-in to 75%)

- 7 new early-stage targets identified with AEM/MLEM and geochemistry
- AC drilling priority greenfield targets in Q1 2024

Northam JV Project

Northam Nickel-Copper-PGE Exploration Joint Venture Project (Earn-in to 70%)

- Recent earn-in over ~1,600km² licence holding contiguous with Chalice's existing tenure
- 34,000 line-km high resolution airborne magnetic survey completed
- 28 early-stage Ni-Cu-PGE target areas identified
- MLEM underway on 9 areas to define drill-ready targets

~1,200km long western margin of the Yilgarn craton is highly prospective for orthomagmatic Ni-Cu+/-PGE, Intrusion-related / orogenic gold-copper and lithium-caesium-tantalum pegmatite deposits but is almost entirely unexplored

Development Project

Operated Exploration Project



Julimar Project

Julimar Ni-Cu-PGE Exploration Project (100% owned)

- Several high-grade zones intersected over ~10km strike length to date, confirming the Julimar Complex hosts a large-scale mineral system with potential for multiple discrete Ni-Cu-PGE deposits
- Rreconnaissance diamond and broad spaced AC completed (all assays pending)



200km

Summary





Chalice owns 100% of a new long-life, low-cost, low-carbon critical minerals project in WA



Chalice's team has a track record of discovery and value creation



There is significant exploration upside across the exciting new West Yilgarn Ni-Cu-PGE Province

Key value drivers and upcoming catalysts

- PGE price recovery driven by slowing BEV uptake and strong ICE/hybrid sales
- 2. Strategic partnering process for Gonneville positive progress made and active discussions ongoing
- Gonneville high-grade sulphide resource update to suit selective open-pit / underground mining methods – April 2024
- Investigating high-grade, staged open-pit / underground starter cases in the initial phase of the Pre-Feasibility Study (targeting Q2 2024)
- High-priority greenfield exploration in new mineral province underway



Chalice is a **globally recognised explorer** with a highly regarded Board and management team



Our Achievements

- World class Gonneville Ni-Cu-PGE discovery recognised with PDAC Thayer Lindsley Award (2023) and AMEC Prospector of the Year Award (2022)
- RIU Craig Oliver Award (2021), MNN Explorer of the Year (2021) and D&D Emerging Company of the Year (2021)
- Member of the Dow Jones Sustainability Index Australia (2023)

Board of Directors

Derek La Ferla	Non-Executive Chair
Alex Dorsch	Managing Director & Chief Executive Officer
Morgan Ball	Non-Executive Director
Garret Dixon	Non-Executive Director
Stephen McIntosh	Non-Executive Director
Linda Kenyon	Non-Executive Director
Jo Gaines	Non-Executive Director

Corporate snapshot - ASX:CHN

Market Capitalisation¹
~A\$440M

Cash balance²
~A\$112M

Shares on issue
~389M

Avg liquidity
>4M/day

Share Register³
Tim Goyder (Founder) 11%
Goldman Sachs 7%
Directors & Mgmt 2%
Other institutional 35%

Stable top 10 with long term focus

Research coverage

J.P.Morgan

⊭morgans

Jefferies



BÉLL POTTER

🗱 UBS

MACQUARIE

Barrenjoey

Management

Richard Hacker	General Manager – Strategy & Commercial
Dr Kevin Frost	General Manager – Exploration
Dr Soolim Carney	General Manager – Environment & Community
Mike Nelson	General Manager – Project Development
Chris MacKinnon	Chief Financial Officer
Ben Goldbloom	General Manager – Corporate Development

Our approach to sustainability: Deliver sustained shared value through responsible sustainability practices



Our Sustainability Vision and Pillars

Member of

Dow Jones Sustainability Indices

Powered by the S&P Global CSA

Strong Environmental Stewardship



Manage Climate Change Risk



Create Value for Stakeholders

the local community



Healthy and Safe Workforce



The Gonneville Project is located on 100%owned Chalice farmland

Gonneville Biodiversity Strategy to ensure a science-based no net loss of species or habitat diversity as a result of our operations

Comprehensive baseline **environmental surveys** across 6,000ha; covering flora, fauna, dieback

Successfully implemented **industry leading low-impact exploration drilling techniques** in vegetated areas – no mechanised clearing

Progressing **Taskforce on Climate-related Financial Disclosures** (TCFD) Roadmap
and implementation plan

Development of a **Climate Change Policy** in FY2023

Responsibly discovering and developing new mineral deposits that provide the key metals which are critical to decarbonisation

Chalice and providers have contributed ~**A\$8.2 million** to communities surrounding Gonneville (FY21-23)

Established Chalice Mining Community Fund – agreement with Shire of Toodyay to deliver significant long-term benefits to

Local Voices Community Survey, a series of independent surveys to understand the priorities of the community

Active engagement with Whadjuk and Yued Traditional Owners – worked with >70 Traditional Owners since 2021

Zero lost time injuries, fatalities or high potential safety events

Gender diversity well above industry standards – women make up **45%** of our overall workforce (FY2023)

BSS Employee Assistance Program to support **wellbeing** and **mental health** of our employees

Chalice's team has a track record of discovery and large-scale project development



Board of Directors



Derek La Ferla, Non-Exec Chair

- Highly regarded ASX200 chair and company director with 30+ years experience as a corporate lawyer
- Former Chair of Poseidon Nickel and Sandfire Resources



Alex Dorsch, Managina Director and Chief Executive Office

- Diverse experience in consulting, engineering and corporate advisory in the energy and resources sectors
- Previously a Specialist consultant with McKinsey & Company



Morgan Ball, Non-Exec Director

- Chartered Accountant with 25+ years experience in the resources, logistics and finance industries
- CFO of Genesis Minerals and formerly CFO of Northern Star Resources and Saracen Mineral Holdinas



Garret Dixon, Non-Exec Director

- 30+ years experience in resources and mining contracting sectors
- Formerly Executive VP Alcoa & President Bauxite



Stephen McIntosh, Non-Exec Director

- Highly regarded mining executive with 30+ years experience in exploration, major project studies and execution
- Formerly Group Executive and Head of Exploration & Development Projects at Rio Tinto



Linda Kenyon, Non-Exec Director

- Corporate lawyer and senior executive with 30+ years experience
- Formerly Company Secretary and member of Executive Leadership Team at Wesfarmers



In Gaines Non-Evec Director

- Extensive experience in intergovernmental negotiations and stakeholder engagement
- Chair of the Government Employees Superannuation Board (GESB) and a Director of Development WA and Technology Metals Australia Limited

Management



Richard Hacker, GM Strategy and Commercial

- Chartered Accountant with 20+ years experience in resource company financing, corporate and commercial management
- Previously Company CFO since 2006



Dr Kevin Frost, GM Exploration

Co-recipient of PDAC 2023 Thayer Lindsley Award and AMEC's 2022 Prospector of the Year Award for the Gonneville discovery, and previously in 2009 for the discovery of the Spotted Quoll nickel sulphide deposit in WA (Western Areas)



Dr Soolim Carney, GM Environment and Community

- Environment, health and safety, indigenous affairs, govt relations and community specialist with 20+ years experience
- Former Regional Environment Manager for Alcoa Australia



Mike Nelson, GM Project Development

- 30+ years experience in operational and technical leadership roles
- Instrumental in leading several mega-projects for mining internationals including Barrick Gold and Teck Resources



Chris MacKinnon, CFO

 Qualified accountant and lawyer with 15+ years experience of professional and corporate experience in the energy and resources industry



Ben Goldbloom, GM Corporate Development

 Investor relations, commercial and business development specialist with 15+ years experience in commercial and technical roles in the resources industry

Since our 2006 IPO, we have acquired quality assets, advanced projects quickly and generated exceptional returns



2006

\$7.5M raised in IPO on ASX to progress Chalice & Higainsville **Projects**

2009

7ara Gold Project in Eritrea acquired for ~A\$7M

2012

7ara Gold Project in Fritrea sold for ~US\$114M (pre-tax)

A\$0.10ps / ~A\$25M capital return to shareholders

2016

Cameron Gold Project in Ontario sold for ~A\$25M (pre-tax)

2020

Major PGE-

NI-Cu-Co-

Αu

Project

Staked Julimar Copper-PGE

2018

Nickel-

Project in

Western

Australia

2021 discovery Gold spinat Julimar out into Falcon Metals Ltd (ASX: FAL)

2022

\$100M raised to progress Julimar studies

2023

Uparaded Gonneville Resource #3

2023

Gonneville Scopina Study completed

2009-2011

~A\$43M

to progress

Zara to DFS

raised

2007 Chalice & Higginsville Projects sold for ~A\$12M (pre-tax)

2013 Cameron **Gold Project** in Ontario acquired for ~A\$8M

2017

Acquired East Cadillac **Gold Project** in Quebec and staked Pvramid Hill **Gold Project** in Victoria

2019

Quebec Gold **Projects** sold to O3 Minina

2018

A\$0.04ps / ~A\$10.6M capital return to shareholders

2021

Tier-1 maiden Gonneville Resource

2020

~\$145M raised to progress Julimar

2023

~\$76M raised to progress Gonneville studies and regional exploration

2022

Uparaded **Gonneville** Resource #2

Unlocking the full value of Gonneville through upside opportunities in mining, processing and commercial areas is underway



[Orange] = Near term priorities





Mining

- Early high-grade underground mining in parallel to open-pit phase and block/sub-level caving options
- Selectivity, equipment sizing, cut-off grade, dilution, pit phasing, stockpiling and blending mining optimisations
- Real-time mining/cut-off strategies to adapt to prevailing macro environment
- Ore-sorting and other beneficiation techniques to be investigated (as yet unmodelled)
- Automation and electrification of mining and haulage



potential



Processing

- Geo-met domaining of the deposit
- Bulk flotation testwork and trade-off studies (vs sequential Cu/Ni flotation)
- Grind size, staged arinding, Leaching and flotation processing / recovery optimisations
- Further downstream processing as resource base grows and operation matures
- Phasing of flowsheet configuration (concentrates to midstream to downstream) to de-risk execution and ramp-up
- New processing and tailings storage technologies
- Advanced analytics and machine learning / artificial intelligence in process optimisation





- Strategic partnering to bring technical, financial and/or marketing capabilities
- Government grants, debt, tax incentives or targeted project support (including infrastructure, permitting etc)
- Higher long-term prices due to scarcity, lack of new discoveries or geo-political events (lower cut-off grades)
- Potential for green/western premiums on products
- Recovery and payability of additional metals (i.e. Rh, Ir, Os, Ag, Te)
- Strategic power purchase agreement or improvements in SWIS grid
- Local offtake to potential new downstream processing hub





Gonneville Mineral Resource Estimate (JORC Code 2012), 28 March 2023



Domain	Cut-off Grade	Category	Mass	Mass Grade												Contained Metal							
			(Mt)	Pd (g/t)	Pt (g/t)	Au (g/t)	Ni (%)	Cu (%)	Co (%)	NiEq (%)	PdEq (g/t)	Pd (Moz)	Pt (Moz)	Au (Moz)	Ni (kt)	Cu (kt)	Co (kt)	NiEq (kt)	PdEq (Moz)				
Oxide		Measured	-	-	-	-	-	-	-	-	-	-	-	-	-	-	-	-	-				
	0.0 a /t D d	Indicated	7.3	1.9	-	0.06	-	-	-	-	2.0	0.45	-	0.01	-	-	-	-	0.47				
	0.9g/t Pd	Inferred	0.2	1.9	-	0.07	-	-	-	-	2.0	0.01	-	0.00	-	-	-	-	0.02				
		Subtotal	7.5	1.9	-	0.06	-	-	-	-	2.0	0.47	-	0.01	-	-	-	-	0.49				
Sulphide (Transitional)		Measured	0.38	0.82	0.17	0.03	0.19	0.17	0.020	0.70	2.2	0.01	-	-	0.72	0.63	0.07	2.7	0.03				
	0.35% NiEa	Indicated	14	0.66	0.15	0.03	0.16	0.10	0.018	0.54	1.7	0.30	0.07	0.01	22	14	2.5	77	0.77				
	0.55% NIEG	Inferred	0.27	0.60	0.16	0.03	0.15	0.12	0.015	0.54	1.7	0.01	-	-	0.42	0.32	0.04	1.5	0.01				
		Subtotal	15	0.66	0.15	0.03	0.16	0.10	0.018	0.55	1.7	0.31	0.07	0.01	23	15	2.6	81	0.81				
		Measured	2.3	1.1	0.26	0.03	0.24	0.18	0.019	0.87	2.7	0.08	0.02	-	5.4	4.2	0.43	20	0.20				
Sulphide (Fresh)	0.35% NiEq	Indicated	280	0.67	0.15	0.03	0.16	0.09	0.015	0.53	1.7	6.0	1.3	0.23	440	260	43	1500	15				
Solphide (Hesh)	0.55% MEG	Inferred	200	0.67	0.15	0.03	0.15	0.09	0.015	0.53	1.6	4.4	0.96	0.16	310	180	29	1100	11				
		Subtotal	480	0.67	0.15	0.03	0.16	0.09	0.015	0.53	1.7	10	2.3	0.39	750	440	72	2600	26				
		Measured	-	-	-	-	-	-	-	-	-	-	-	-	-	-	-	-	-				
Underground	0.40% NiEa	Indicated	1.7	0.75	0.21	0.06	0.14	0.08	0.013	0.55	1.7	0.04	0.01	-	2.4	1.4	0.23	9.5	0.10				
ondergroond	0.40/014129	Inferred	52	0.78	0.17	0.03	0.16	0.11	0.015	0.59	1.8	1.3	0.28	0.05	83	56	7.7	310	3.1				
		Subtotal	54	0.78	0.17	0.03	0.16	0.11	0.015	0.59	1.8	1.3	0.29	0.06	86	57	7.9	320	3.2				
		Measured	2.7	1.1	0.24	0.03	0.23	0.18	0.019	0.85	2.6	0.09	0.02	-	6.2	4.9	0.51	23	0.23				
All		Indicated	300	0.70	0.15	0.03	0.16	0.09	0.015	0.54	1.7	6.8	1.4	0.26	460	280	45	1600	16				
		Inferred	250	0.70	0.15	0.03	0.15	0.09	0.015	0.54	1.7	5.7	1.2	0.22	390	230	37	1400	14				
		Total	560	0.70	0.15	0.03	0.16	0.09	0.015	0.54	1.7	13	2.7	0.48	860	520	83	3000	30				

Note some numerical differences may occur due to rounding to 2 significant figures.

PdEq oxide (Palladium Equivalent g/t) = Pd (g/t) + 1.27x Au (g/t)

NiEq sulphide (Nickel Equivalent %) = Ni (%) + 0.32x Pd(g/t) + 0.21x Pt(g/t) + 0.38x Au(g/t) + 0.83x Cu(%) + 3.00x Co(%)PdEq sulphide (Palladium Equivalent g/t) = Pd (g/t) + $0.67x Pt(g/t) + 1.17 \times Au(g/t) + 3.11x Ni(%) + 2.57x Cu(%) + 9.33x Co(%)$ Underground resources are outside the pit above a 0.40% NiEq cut off grade based on sub-level caving mining method

Includes drill holes drilled up to and including 11 December 2022.

Higher-grade sulphide component of Gonneville Resource (in pit and underground), 28 March 2023



Domain	Cut-off Grade	Category	Mass				Gro	ıde			Contained Metal								
			(Mt)	Pd (g/t)	Pt (g/t)	Au (g/t)	Ni (%)	Cu (%)	Co (%)	NiEq (%)	PdEq (g/t)	Pd (Moz)	Pt (Moz)	Au (Moz)	Ni (kt)	Cu (kt)	Co (kt)	NiEq (kt)	PdEq (Moz)
High-grade Sulphide (Transitional)	0.6% NiEq	Measured	0.17	1.2	0.24	0.05	0.24	0.25	0.023	0.97	3.0	0.01	-	-	0.41	0.43	0.04	1.7	0.02
		Indicated	3.4	1.1	0.21	0.04	0.20	0.16	0.020	0.79	2.5	0.12	0.02	-	6.6	5.3	0.69	27	0.27
		Inferred	0.07	0.84	0.18	0.03	0.22	0.26	0.019	0.81	2.5	-	-	-	0.16	0.18	0.01	0.57	0.01
		Subtotal	3.6	1.1	0.21	0.04	0.20	0.16	0.021	0.80	2.5	0.12	0.02	-	7.2	5.9	0.74	29	0.29
High-grade Sulphide	0.6% NiEq	Measured	0.88	2.2	0.47	0.05	0.39	0.35	0.027	1.6	4.9	0.06	0.01	-	3.4	3.1	0.24	14	0.14
		Indicated	58	1.2	0.26	0.06	0.20	0.18	0.018	0.87	2.7	2.3	0.48	0.11	120	100	10	500	5.1
(Fresh)		Inferred	40	1.3	0.26	0.06	0.19	0.18	0.017	0.87	2.7	1.6	0.33	0.08	75	73	6.6	340	3.5
		Subtotal	98	1.2	0.26	0.06	0.20	0.18	0.017	0.88	2.7	3.9	0.82	0.19	200	180	17	860	8.7
	>0.6% NiEq	Measured	-	-	-	-	-	-	-	-	-	-	-	-	-	-	-	-	-
lla deveration d		Indicated	0.4	1.2	0.36	0.12	0.14	0.11	0.014	0.78	2.5	0.02	-	-	0.61	0.46	0.06	3.3	0.03
Underground		Inferred	13	1.4	0.27	0.06	0.20	0.20	0.017	0.93	2.9	0.58	0.12	0.03	26	26	2.2	120	1.2
		Subtotal	14	1.4	0.28	0.06	0.20	0.19	0.017	0.93	2.9	0.60	0.12	0.03	27	26	2.3	130	1.3
		Measured	1.1	2.0	0.43	0.05	0.37	0.33	0.026	1.5	4.6	0.07	0.01	-	3.8	3.5	0.28	15	0.15
All		Indicated	62	1.2	0.25	0.06	0.20	0.18	0.018	0.87	2.7	2.4	0.50	0.11	130	110	11	530	5.4
All		Inferred	53	1.3	0.26	0.06	0.19	0.19	0.017	0.89	2.8	2.2	0.45	0.11	100	99	8.8	470	4.7
		Total	120	1.3	0.26	0.06	0.20	0.18	0.017	0.88	2.7	4.7	0.97	0.22	230	210	20	1000	10

Note some numerical differences may occur due to rounding to 2 significant figures. This higher-grade component is contained within the reported global Mineral Resource.

PdEq oxide (Palladium Equivalent g/t) = Pd (g/t) + 1.27x Au (g/t)

NiEq sulphide (Nickel Equivalent %) = Ni (%) + 0.32x Pd(g/t) + 0.21x Pt(g/t) + 0.38x Au(g/t) + 0.83x Cu(%) + 3.00x Co(%)

PdEq sulphide (Palladium Equivalent g/t) = Pd (g/t) + 0.67x Pt(g/t) + 1.17 x Au(g/t) + 3.11x Ni(%) + 2.57x Cu(%) + 9.33x Co(%) Underground resources are outside the pit above a 0.40% NiEq cut off grade based on sub-level caving mining method

Includes drill holes drilled up to and including 11 December 2022.

Metal equivalent assumptions of Gonneville Resource, 28 March 2023



Based on metallurgical testwork completed to date for the sulphide domain, it is the Company's opinion that all the quoted elements included in metal equivalent calculations (palladium, platinum, gold, nickel, copper and cobalt) have a reasonable potential of being recovered and sold.

Only limited samples have been collected from the transitional zone due to its relatively small volume. Therefore, the metallurgical recovery of all metals in this domain are unknown. However, given the relatively small proportion of the transition zone in the Mineral Resource, the impact on the metal equivalent calculation is not considered to be material

Metal equivalents for the transitional and sulphide domains are calculated according to the formula below:

- NiEg%= Ni (%) + 0.32x Pd(g/t) + 0.21x Pt(g/t) + 0.38x Au(g/t) + 0.83x Cu(%) + 3.00x Co(%);
- PdEq(g/t) = Pd(g/t) + 0.67x Pt(g/t) + 1.17x Au(g/t) + 3.11x Ni(%) + 2.57x Cu(%) + 9.33x Co(%)

Metal recoveries used in the metal equivalent calculations are based on rounded average Resource grades for the sulphide domain (>0.35% NiEg cut-off):

Pd – 60%, Pt – 60%, Au – 70%, Ni – 45%, Cu – 85%, Co – 45%.

Metal prices used are consistent with those used in the Whittle pit optimisation (based on long term consensus analyst estimates):

US\$1,800/oz Pd, US\$1,200/oz Pt, US\$1,800/oz Au, US\$24,000/t Ni, US\$10,500/t Cu and US\$72,000/t Co.

Initial metallurgical testwork indicates that only palladium and gold are likely to be recovered in the oxide domain, therefore no NiEq grade has been quoted for the oxide. The PdEq grade for the oxide has been calculated using the formula:

PdEa oxide (a/t) = Pd (a/t) + 1.27 x Au (a/t).

- Metal recoveries based on limited metallurgical test work completed to date:
 - Pd 75%, Au 90%.
- Metal prices used are consistent with those used in the pit optimisation:
 - US\$1,800/oz Pd, US\$1,800/oz Au

For additional information on the assumptions used in the calculation of metal equivalents, refer to the ASX announcement titled "Gonneville Resource increases by approx. 50% to 3Mt NiEq", dated 28 March 2023.





Visit our website and sign up to receive our latest news







www.chalicemining.com

Level 3, 46 Colin Street West Perth WA 6005, Australia +61 8 9322 3960 info@chalicemining.com